



User Guide



# Contents

3
3
4
4
6
7
8
10
13

## Safety


## Using Safe Operating Pressures

Pressurizing the components in the dispensing system beyond the maximum recommended pressure can result in the rupturing of components and serious personal injury. To minimize the risk of rupturing components and injury, do not exceed the maximum operating pressure of the components in your fluid dispensing system.

#### **Operating Specifications**

- Recommended compressed air supply pressure to air filter/regulator = 80 to 100 psi (5.5 to 6.9 bar)
- Recommended pressure setting at air filter/regulator = 75 psi (5.2 bar)
- Maximum pressure setting at air filter/regulator = 100 psi (6.9 bar)
- Power required = 110V power receptacle (customer supplied)

## **Configuration Overview**



### Controls

Dymax valves and digital controller provides precise and consistent actuation.

- Pneumatic function
- Footswitch, manual, or PLC controlled
- Easy to operate
- Manual or timed dispense mode

## Dispensing Valve & Accessories

Dymax dispensing valves for handheld and bench-top applications deliver precision solutions for lowto high-viscosity materials. Various style tips and accessories are also available.

#### Reservoirs

Dymax carries a variety of material reservoirs to accommodate most dispensing applications.

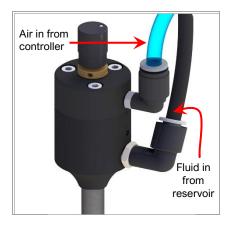
- Range of volumes from 6 oz. cartridges to 10-gallon pressure tanks
- Easy change-over and control

# Key System Connections

NOTE: Figures 1-4 apply to all systems.

#### Figure 1.

Valve Air & Material Connections

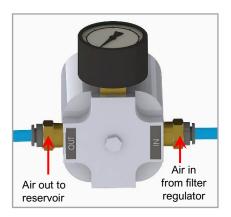


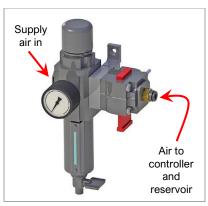
#### Figure 2. Controller Connections, Rear Panel



#### Figure 3. High-Precision Regulator Connections

Figure 4. Filter Regulator





# **Dispensing Tips**

A variety of both needle and taper dispense tips in various lengths, gauges, and shapes are available from Dymax. Tip selection is critical when precision is required and the length, shape, and size of the tip used will define the shape of the fluid deposit and the performance of your dispense system.

The following tips are included with this system and are recommended for use with the Model 400 dispensing valve.

Part #	Color	Description	
P3171	Purple	21 GA Needle Tip	
P3172	Orange	23 GA Needle Tip	
P3233	Pink	20 GA Tapered Tip	
P3247	Red	25 GA Tapered Tip	

P3424 Dispensing Tip Kit for Low-Viscosity Materials (<500 cP)

Additional kits are available (sold separately) for a range of applications using lower viscosity materials.







For assistance in optimal tip selection, contact Dymax Application Engineering. Visit <u>dymax.com</u> to see Dymax's dispensing tip selection.

# System Configurations



Α

Systems Using a Cartridge Retainer (p.8-9)





Systems Using a Bottle Drop-In Tank (p. 10-12)

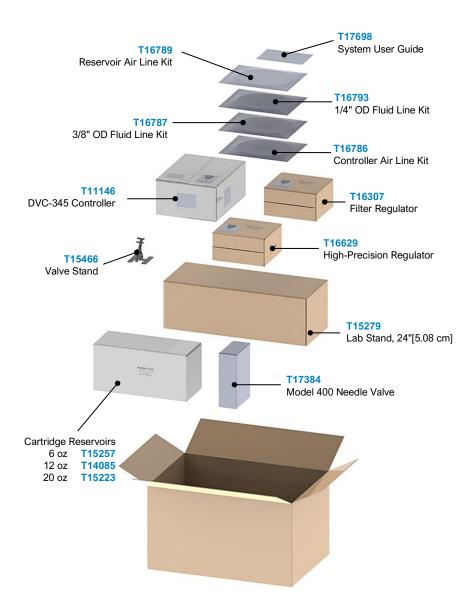


С

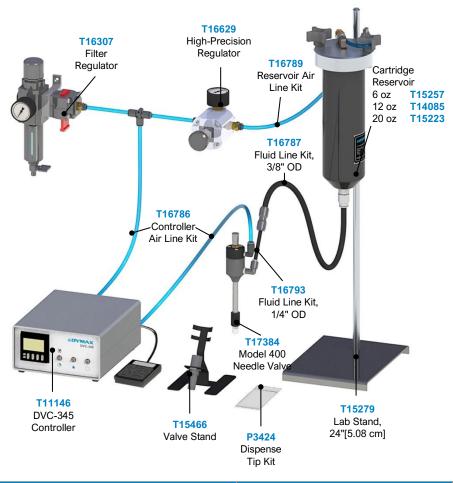
Systems Using a 10-Gallon Pressure Tank (p. 13-15)

## A - Systems Using a Cartridge Retainer

### **Packaged Components**



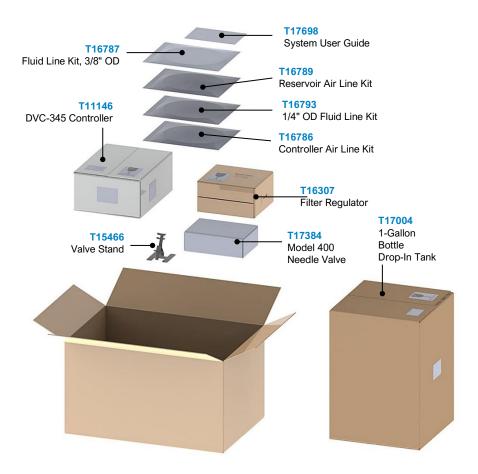
#### **Assembled System**



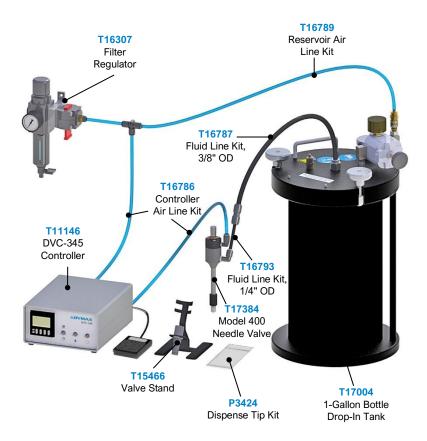
User Supplied Items	Spare Parts
80-100 psi air supply, ¼ NPT male fitting	1/4" male to 1/4" quick disconnect fitting
110V power receptacle	

## B- Systems Using a Bottle Drop-In Tank

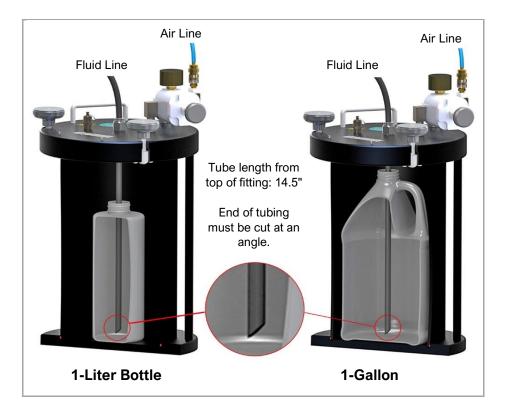
## Packaged Components



#### **Assembled System**

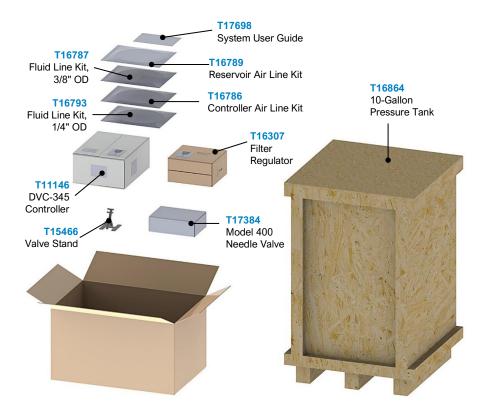


User Supplied Items	Spare Parts
80-100 psi air supply, ¼ NPT male fitting	1/4" male to 1/4" quick disconnect fitting
110V power receptacle	

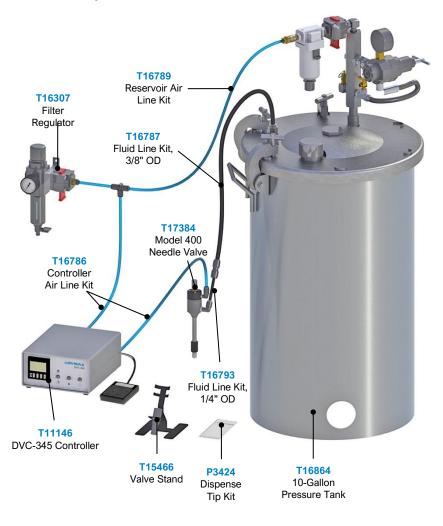


## C - Systems Using a 10-Gallon Pressure Tank

## **Packaged Components**

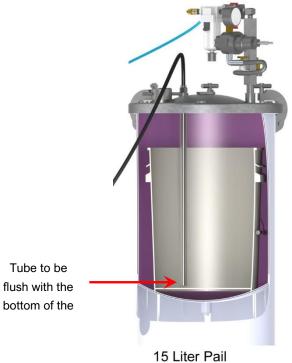


#### **Assembled System**



User Supplied Items	Spare Parts
80-100 psi air supply, <sup>1</sup> / <sub>4</sub> NPT male fitting	1/4" male to 1/4" quick disconnect fitting
110V power receptacle	

## Installing the Fluid Line to the Reservoir



TO EILOFT U



#### Americas USA | +1.860.482.1010 | info@dymax.com

www.dymax.com

Europe Germany | +49 611.962.7900 | info\_de@dymax.com Ireland | +353 21.237.3016 | info\_ie@dymax.com

#### Asia

Singapore | +65.67522887 | info\_ap@dymax.com Shanghai | +86.21.37285759 | dymaxasia@dymax.com Shenzhen | +86.755.83485759 | dymaxasia@dymax.com Hong Kong | +852.2460.7038 | dymaxasia@dymax.com Korea | +82.31.608.3434 | info\_kr@dymax.com

© 2013-2021 Dymax Corporation. All rights reserved. All trademarks in this guide, except where noted, are the property of, or used under license by Dymax Corporation, U.S.A. Delrin and Teflon are registered trademarks of DuPont.

Please note that most dispensing system applications are unique. Dymax does not warrant the fitness of the product for the intended application. Any warranty applicable to the product, its application and use is strictly limited to that contained in Dymax standard Conditions of Sale published on our website. Dymax recommends that any intended application be evaluated and tested by the user to ensure that desired performance criteria are satisfied. Dymax is willing to assist users in their performance testing and evaluation. Data sheets are available for valve controllers or pressure policy upon request. MAN059DA 177698 10/28/2013